PIN	SYMBOL
1	LED_K1
2	LED_K2
3	LED_K3
4	LED_A
5	NRES
6	DB15
7	DB14
8	DB13
9	DB12
10	DB11
11	DB10
12	DB9
13	DB8
14	DB7
15	DB6
16	DB5
17	DB4
18	DB3
19	DB2
20	DB1
21	DB0
22	NRD
23	NWR
24	RS
25	NCS
26	ID
27	VCI
28	IM0
29	XR
30	YD
31	XL
32	YU
33	GND
34	GND
35	TE
36	IOVCC

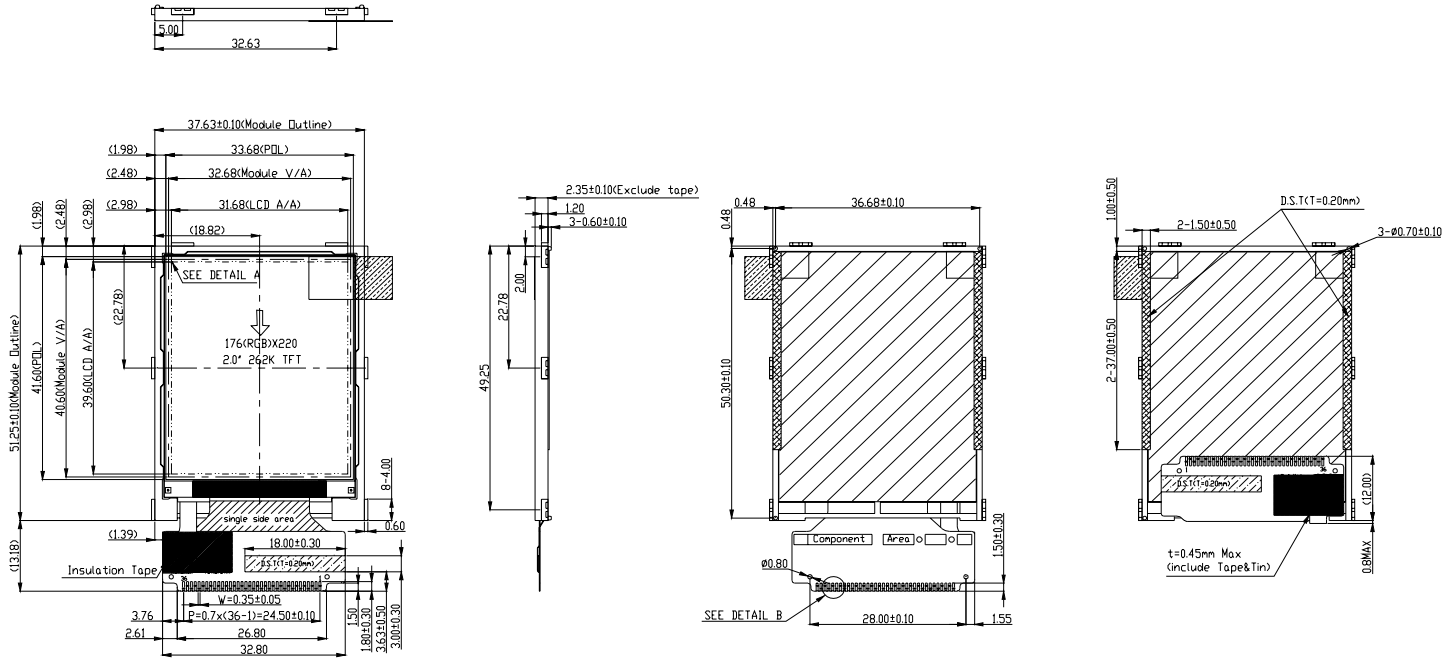

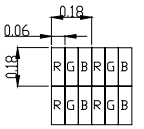

DETAIL A
SCALE 40:1

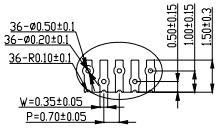

DETAIL B
SCALE 4:1

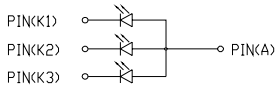

LED CIRCUIT DIAGRAM

NOTES:
1.Display Type: a-si TFT
2.Viewing direction:12:00 o'clock
3.Driver IC: HX8340-B
4.Backlight : 3 LED parallel
5.General Tolerance: ±0.2
6.Requirements on Environment Protection:Q/S0002.
7.Recommended Case Open Area should be less than Module V.A